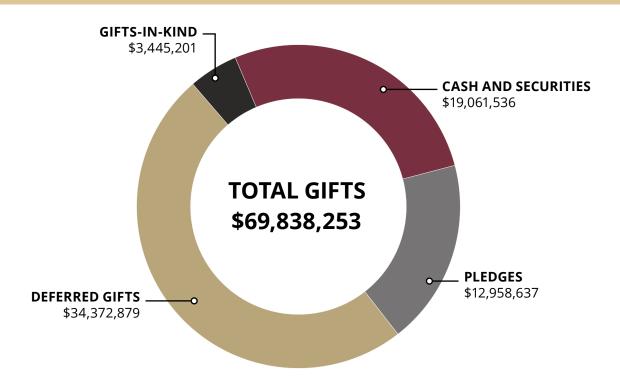
HISTORICAL ENDOWMENT TOTAL 950M \$897,570,109 900M 850M 800M \$699,912,745 750M \$704,105,609 \$681,369,753 700M \$668,925,555 \$639,371,375 650M 600M \$502,238,077 550M \$509,372,067 \$500,910,447 500M \$477,855,476 450M FY2016-17 FY2017-18 FY2018-19 FY2019-20 FY2020-21 FSU Foundation Endowment Total University Endowment *The Total University Endowment comprises endowments from the following university direct support organizations: FSU Foundation, Seminole Boosters, FSU Research Foundation and The John & Mable Ringling Museum of Art Foundation.

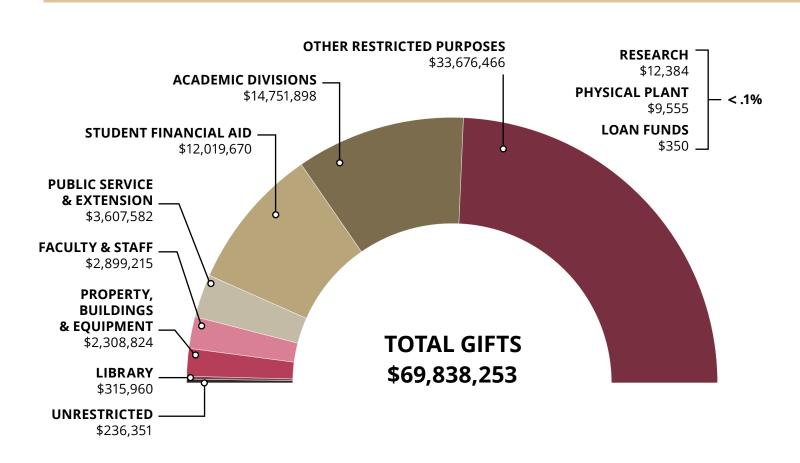
GIFT COMMITMENTS BY TYPE

FOR THE YEAR ENDED JUNE 30, 2021



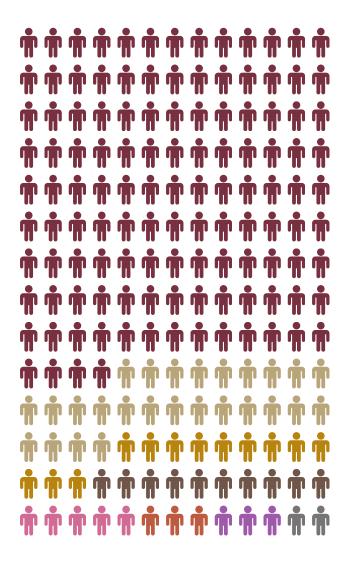
GIFT COMMITMENTS BY PURPOSE

FOR THE YEAR ENDED JUNE 30, 2021



GIVING BY INDIVIDUALS AND ORGANIZATIONS

FOR THE YEAR ENDED JUNE 30, 2021

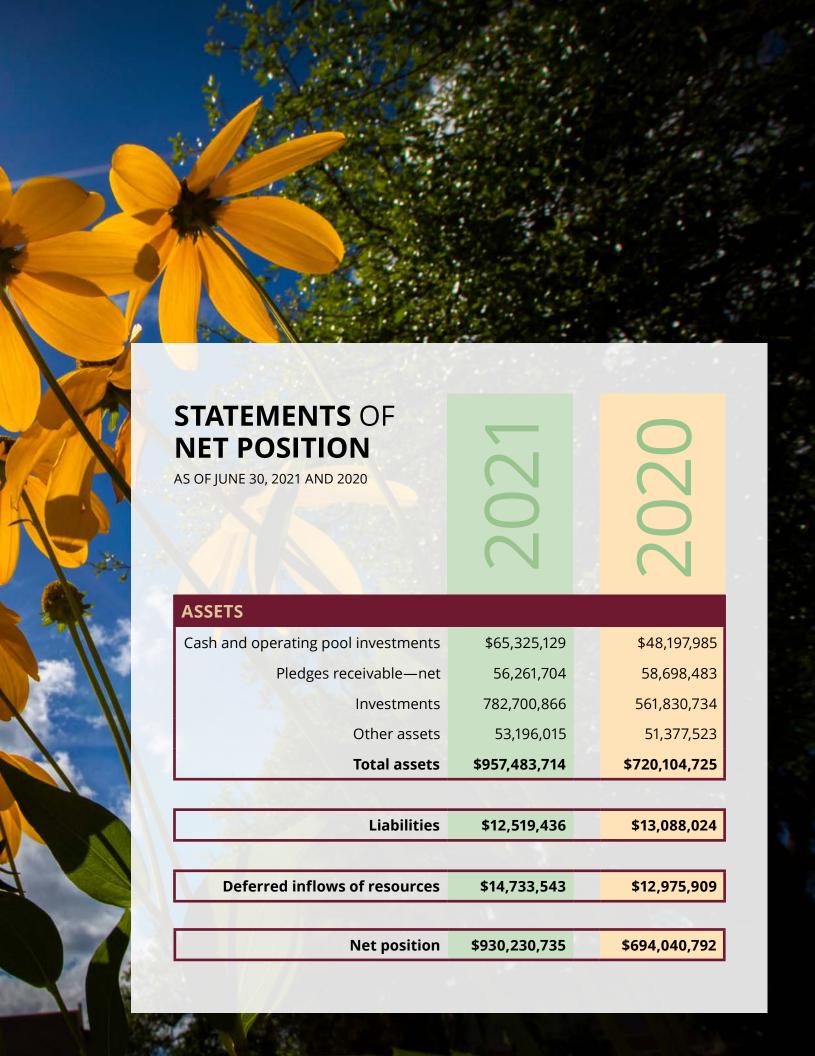


- Alumni/Attendees-9,618
- Friend-2,032 Faculty/Staff-915
- Parent-808 Corporations-382
 - Current Student-272
 - Other Organizations—269
 - Foundations-117

TOTAL DONORS 14,413



TOTAL FUNDS PROVIDED BY THE FSU FOUNDATION TO SUPPORT THE UNIVERSITY \$53,018,837 \$45,919,297 \$43,388,946 \$43,808,794 \$44,055,205 \$55M Non-Endowed Revenue \$50M **Endowed Spending Distributions** \$45M **Funds Provided by** \$40M **FSU Foundation** \$35M \$30M \$25M \$20M \$15M \$10M \$5M 0 2017 2018 2019 2020 2021



STATEMENTS OF REVENUES, EXPENSES AND CHANGES IN NET POSITION

FOR THE YEARS ENDED JUNE 30, 2021 AND 2020

2021

OPERATING REVENUES

| Contributions | \$22,152,764 | \$18,688,532 |
|--------------------------|---------------|--------------|
| University support | 7,344,806 | 7,132,978 |
| Investment earnings | 239,000,149 | 2,174,077 |
| Other revenue | 2,807,217 | 3,318,746 |
| Total operating revenues | \$271,304,936 | \$31,314,333 |

OPERATING EXPENSES

| University program and facilities support | \$33,828,719 | \$44,528,664 |
|---|--------------|--------------|
| Foundation operations | 15,017,313 | 15,484,672 |
| Total operating expenses | \$48,846,032 | \$60,013,336 |

| Operating (loss) income | \$222,458,904 | (\$28,699,003) |
|-------------------------|---------------|----------------|
|-------------------------|---------------|----------------|

| | Control of the Contro | DOM: NO. | |
|---|--|---------------|----------------|
| · | Change in net position | \$236,189,943 | (\$17,316,688) |
| | | Thes | |
| | Endowment contributions | 13,811,496 | 11,469,478 |
| | | | |
| | Net nonoperating expenses | (80,457) | (87,163) |
| | | | |

| Net position—beginning of year | \$694,040,792 | \$711,357,480 |
|--------------------------------|---------------|---------------|
| Net position—end of year | \$930,230,735 | \$694,040,792 |

SUPPORT IN ACTION



FSU Alumna Gift Offers Students a Global Experience

CONTINUE THE STORY

FSU Dedman College of Hospitality Establishes Beverage Certificate Program

CONTINUE THE STORY





Alumni and Former NFL Star Creates Winning Opportunities for FSU Students

CONTINUE THE STORY

Marilyn J. Young Endowment for Intercollegiate Debate Receives Gift of Real Estate

CONTINUE THE STORY






Creating Scholarship
Opportunities for
Unconquered Scholars
a "No-Brainer" for
Longtime FSU Advocates

CONTINUE
THE STORY

RECOGNITION SOCIETIES







VIRES, ARTES, MORES

PRESIDENTS CLUB

LEADERSHIP INFORMATION

Foundation Board of Trustees

University Board of Trustees

Foundation Executive Staff

Andy A. Jhanji

Interim Vice President for University Advancement and Executive Vice President, FSU Foundation

Tom Block

Vice President for Advancement Relations

Brandon T. McCray

Interim Vice President for Constituent Programs

Holly Newell, CPA

Chief Financial Officer

Pamela Spencer

Vice President for Advancement Services

View our **Investment and Spending Policies** brochure online.

Contributing writers:

Lexxie Beckmeyer Kimi Wilcoxon Lauren Martin Maddie Twining

Graphic design:

Annalise Beebe

Photography:

Colin Hackley FSU Photo Lab